© American Political Science Association 2014

doi:10.1017/S0003055414000392

# The Question(s) of Political Knowledge

JASON BARABAS Stony Brook University
JENNIFER JERIT Stony Brook University
WILLIAM POLLOCK Stony Brook University
CARLISLE RAINEY University at Buffalo

Political knowledge is a central concept in the study of public opinion and political behavior. Yet what the field collectively believes about this construct is based on dozens of studies using different indicators of knowledge. We identify two theoretically relevant dimensions: a temporal dimension that corresponds to the time when a fact was established and a topical dimension that relates to whether the fact is policy-specific or general. The resulting typology yields four types of knowledge questions. In an analysis of more than 300 knowledge items from late in the first decade of the 2000s, we examine whether classic findings regarding the predictors of knowledge withstand differences across types of questions. In the case of education and the mass media, the mechanisms for becoming informed operate differently across question types. However, differences in the levels of knowledge between men and women are robust, reinforcing the importance of including gender-relevant items in knowledge batteries.

political knowledge has been described as a "cornerstone construct in research on political behavior" (Mondak 2001, 238), influencing everything from turnout and vote choice to a person's level of tolerance and the organization of his or her political beliefs. But what determines who is informed? As one might imagine, there are a variety of explanations. Some focus on formal education (Delli Carpini and Keeter 1996), cognitive ability (Luskin 1990), or partisan motivation (Jerit and Barabas 2012; Parker-Stephen 2013). Other accounts consider the supply of information (Iyengar et al. 2009; Jerit, Barabas, and Bolsen 2006; Nicholson 2003) or institutional variations in the media system (Curran et al. 2009). Collectively, past research points to an array of factors influencing

We thank Scott Althaus, Dave Anderson, Toby Bolsen, Scott Clifford, Marta Fraile, Matt Hibbing, Bill Jacoby, Christine Peterson, Doug Pierce, Markus Prior, Martijn Schoonvelde, Daniel Stegmueller, Matthew Wilson, and the anonymous reviewers for helpful comments and suggestions. We also thank Nechama Horwitz for research assistance. This project would not have been possible without survey data from the Pew Research Center and the Roper Center for Public Opinion Research (www.journalism.org), media content data from the Pew Research Center's Project for Excellence in Journalism, and computational resources at University at Buffalo's Center for Computational Research. Earlier versions of this article were presented at the University of Connecticut, the University of Illinois at Urbana-Champaign, Rutgers University, and at annual meetings of the Midwest Political Science Association, the American Political Science Association, and the European Political Science Association. Data to reproduce the main empirical analyses reported in the text will be posted to www.jasonbarabas.com upon publication. The authors' names are listed in alphabetical order.

Jason Barabas is Associate Professor, Department of Political Science, Stony Brook University, Stony Brook, NY 11794–4392 (jason.barabas@stonybrook.edu).

Jennifer Jerit is Associate Professor, Department of Political Science, Stony Brook University, Stony Brook, NY 11794–4392 (jennifer.jerit@stonybrook.edu).

William Pollock is Ph.D. Candidate, Department of Political Science, Stony Brook University, Stony Brook, NY 11794–4392 (william.pollock@stonybrook.edu).

Carlisle Rainey is Assistant Professor, Department of Political Science, University at Buffalo, Buffalo, NY 14260 (rcrainey@buffalo.edu).

public awareness. Yet, this received wisdom is based on studies relying on a range of knowledge items. Scholars often use the five-item knowledge battery recommended by Delli Carpini and Keeter (1996; for examples, see Hayes 2008; Mutz 2002; or Nyhan and Reifler 2010). It is not unusual, though, for researchers to construct knowledge scales from whole cloth, using items that are specific to a particular study (e.g., Prior and Lupia 2008; Shaker 2012).

There have been criticisms of the use of factual questions as an indicator of what people know about politics (e.g., Graber 2001), but most of the discussion has focused on issues of measurement. In particular, past work had demonstrated that aspects of the interview context, such as question format, respondent incentives, and survey protocol, have powerful effects on observed levels of knowledge (e.g., Gibson and Caldiera 2009; Miller and Orr 2008; Mondak 2001; Prior and Lupia 2008). These efforts have resulted in valuable insights regarding optimal methods for measuring political knowledge (Boudreau and Lupia 2013). Notwithstanding these advances, there remains a remarkable amount of diversity in the kinds of questions researchers use to operationalize this concept.

The present study provides a framework for understanding how the content or type of question affects observed levels of knowledge. Integrating different strands of research on public opinion, we argue that there are two theoretically relevant dimensions when it comes to understanding the variation in knowledge, dimensions that yield four distinct types of knowledge questions. Returning to several classic findings in the study of political knowledge, we consider whether the mechanisms for becoming informed—in particular, ability, opportunity, and motivation—operate differently across the four types of questions. In the case of education and media coverage, the effect of these two factors varies considerably across question type; in the case of gender, the tendency of women to seek out group-relevant information is more powerful than previously realized. Our four-part typology helps

IGURE 1. The Temporal	The Temporal-Topical Framework and Four Types of Knowledge Questions					
	Temporal Dimension					
		Static	Surveillance			
Topical	General	Static-General Facts	Surveillance-General Facts			
Dimension	Policy- Specific	Static-Policy Facts	Surveillance-Policy Facts			

clarify the conventional wisdom regarding the antecedents of knowledge, and it suggests several lines of research regarding the use of knowledge as an explanatory variable.

# POLITICAL KNOWLEDGE QUESTIONS VARY BY TIME AND TOPIC

In this study, we adopt Delli Carpini and Keeter's (1996, 10) definition of political knowledge as "the range of factual information about politics that is stored in long-term memory." As elaborated by the authors in their classic book, the factors related to knowledge are linked, in one way or another, to ability (the possession of adequate cognitive skills), opportunity (the availability of information and how it is packaged), or motivation (the desire to learn). Informed by the ability-opportunity-motivation framework, subsequent researchers have explained variation in knowledge by focusing on individual-level characteristics (e.g., education) and environmental/contextual factors (e.g., media coverage). This has been a fruitful path, and the field can point to several influential articles and books on the topic of political knowledge (e.g., Althaus 2003; Delli Carpini and Keeter 1996; Dow 2009; Nicholson 2003; Prior 2007).<sup>2</sup>

Aside from individual, environmental, and procedural determinants, two question-level characteristics influence how and whether a particular fact is learned. The first factor has to do with how recently the fact came into being (the "temporal dimension"). The second characteristic pertains to the type of fact—in particular, whether the question has to do with public policy concerns or the institutions and people/players of government (the "topical dimension"). Figure 1 illustrates that the two dimensions can be crossed to yield four theoretically relevant types of knowledge questions.

The temporal (i.e., horizontal) distinction pertains to the recency of the fact. Knowledge questions may be about recent developments, or they may pertain to events transpiring months, years, or even decades ago. This temporal variation is reflected in the existing literature as researchers have focused either on civic facts that seldom change (e.g., Delli Carpini and Keeter's [1996] recommended five-item knowledge index), or on questions about recent events (e.g., Barabas and Jerit 2009; Jerit, Barabas, and Bolsen 2006).3 In his book, *The Good Citizen*, Michael Schudson (1998) makes the case for the importance of recent, rather than older, facts. Schudson argues that citizens can "participate intelligently in governmental affairs" by scanning, rather than studying, the information environment (1998, 310; also see Graber and Holyk 2012).

<sup>&</sup>lt;sup>1</sup> Luskin (1987) employs a similar rubric.

<sup>&</sup>lt;sup>2</sup> There also is evidence that survey protocol (e.g., encouraging "don't know" answers) and aspects of questionnaire design (e.g., the use of closed- versus open-ended response options) influence observed levels of knowledge (Mondak 2001; Mondak and Anderson 2004; Mondak and Davis 2001; but see Luskin and Bullock 2011). We refer to these determinants as "procedural" because they have to do with the protocol for questionnaire design.

<sup>&</sup>lt;sup>3</sup> The Delli Carpini and Keeter (1996) five-item index includes questions on party control of the House (constant from 1949 to 1995, and then again from 1995 to 2007), the veto override percentage and definition of judicial review (the same for centuries), the ideological location of the parties (stable across decades), and identification of the vice president (constant for 4- to 8-year periods).

This model of citizenship places a premium on learning about important political developments as they happen.<sup>4</sup> At the other end of the spectrum, facts with greater longevity (such as the definition of judicial review or the meaning of the First Amendment) are important for the reasons outlined by Delli Carpini and Keeter (1996, 64–5): namely, that these facts pertain to the rules of the game and knowledge of them is crucial for taking part in the political world (but see Lupia 2006).

Our interest lies in how the temporal dimension relates to knowledge acquisition. While there are various routes to learning facts that have been in circulation for a long time (e.g., the education system, discussion with friends and family, politically tinged movies or television programs), the primary way people learn about recent developments is from the mass media (Zaller 2003). All else held constant, levels of knowledge for recent facts should be lower relative to facts that were established years or decades ago because there have been fewer *opportunities* for people to acquire such facts. It should, in other words, be harder to learn recent facts unless they are covered widely in the mass media.

Turning to the remainder of Figure 1, the topical (i.e., vertical) dimension pertains to the subject of the question—in particular, whether the question has to do with public policy concerns ("policy-specific") or whether the question asks about the institutions and people/players of government ("general"). Delli Carpini and Keeter (1996, 69) make an impassioned case for the importance of general political knowledge: "Whether as a spectator or a player, to be a part of a game one must understand the rules. This is as true for the game of politics as it is for the game of baseball." Regarding the people and players of politics, many scholars believe that in a representative democracy, citizens need basic information about who their representatives are and where those representatives stand on issues of the day. After all, in making political decisions, people often look to the positions taken by public figures (see Johnson's [2009] treatment of operative knowledge for a related discussion).

At the other end of the spectrum is policy-specific knowledge, a concept that has come to be associated with Martin Gilens's (2001) influential article in the *American Political Science Review*. Gilens argues that studies based on general knowledge offer a useful, but incomplete, account of the role of information and policy preferences. The problem, Gilens observes, is that "many people who are fully informed in terms of general political knowledge are nonetheless ignorant of policy-specific information that would alter their political judgments" (2001, 380). On this view, policy-specific knowledge is distinct from general knowledge.

Moreover, this difference has implications for the acquisition of information. Policy-specific knowledge is more domain-specific than general knowledge, so the former may be hard to acquire for all but the most motivated citizens, such as specialized issue publics (Iyengar 1990) or program recipients (e.g., Barabas 2009; Campbell 2002). Thus, as a result of differences in the *motivation* to acquire particular facts, the distribution of knowledge in society may vary depending upon whether a scholar is examining general political knowledge questions or policy-specific knowledge questions. In the next section, the analytic potential of the temporal-topical framework is illustrated with specific hypotheses about how question-level factors influence observed levels of knowledge.

# REVISITING WHAT WE KNOW ABOUT POLITICAL KNOWLEDGE

We examine whether factors believed to affect knowledge through *ability* (e.g., level of education), *opportunity* (e.g., the amount of news coverage), or *motivation* (e.g., self- or group-interest) operate differently according to the type of knowledge being assessed.

#### Education

Decades of research have shown that individual-level characteristics are among the most powerful predictors of a person's level of political knowledge. Among the proverbial "usual suspects," education reigns supreme. Of all the variables Delli Carpini and Keeter (1996, 188) examined, education was the "strongest single predictor of political knowledge." The reason for this powerful effect, the authors go on to explain, lies in education's relation to all three elements of the ability-opportunity-motivation triad:

[education] promotes the opportunity to learn about politics by transmitting specific information and influencing career paths and social networks; it increases the motivation by socializing students to the political world and stimulating their interest in it; and it develops the cognitive ability necessary for effective learning. (p. 190)

According to Delli and Carpini's empirical analysis, the influence of education is evident both in its direct effect on political knowledge as well as in its indirect effect, through political engagement and structural factors such as occupation and income (Delli Carpini and Keeter 1996, 188). The robust effect for education has been documented in scores of other studies. As far as explanatory variables go, education is the "800-pound gorilla" in research on political knowledge.

Nevertheless, the information transmitted in primary and secondary schools does not relate uniformly to subjects in the temporal-topical space. Indeed, Delli Carpini and Keeter (1996, 190) observe that schools "teach particular aspects of politics, most notably the institutions and processes of government." It is noteworthy that although dozens of studies have documented the association between education and

<sup>&</sup>lt;sup>4</sup> Schudson has in mind recent facts when describing the information people seek out: "They may learn that a product they own has been recalled; that a drought will make produce more expensive in a few weeks... that right wing militia are far more numerous and serious than they had thought... [or] that on one coast President Clinton is defending affirmative action policies while on the other, California voters have put an end to affirmative action in their state" (1998, 310).

political knowledge, the empirical analyses often focus on questions at the top of Figure 1's vertical dimension—namely, items measuring general political knowledge (e.g., Bennett 1988, 1989; Bennett and Bennett 1993; Elo and Rapeli 2010; Lambert et al. 1988; Mondak 2000). There is emerging evidence that education is associated with greater levels of policy-specific knowledge (e.g., Jerit, Barabas, and Bolsen 2006 or Barabas and Jerit 2009), but the evidentiary basis for this claim is sparse.

Moreover, the logic of the ability-opportunity-motivation framework suggests that although the relationship between years of formal education and political knowledge may be evident across all four quadrants, the strength of that association will vary. For questions having to do with general political knowledge, the relationship should be strong because these topics comprise the curriculum of primary and secondary schools (Delli Carpini and Keeter 1996, 190). By contrast, policy-specific knowledge may exhibit a weaker relationship with education if particular issue publics (e.g., the elderly, African-Americans) are motivated to seek out information despite being otherwise disadvantaged in terms of level of education or the gains reaped from formal schooling (e.g., Dow 2009).

Thus, we expect that level of education will have a stronger (and more positive) relationship to general measures of political knowledge than it does to policy-specific knowledge (*Hypothesis 1*). Given our typology, we subdivide H1 into two subhypotheses. The general statement of H1 implies that the positive effect for education will be stronger on surveillance-general facts compared with surveillance-policy facts (H1a), and that the positive effect for education will be stronger on static-general facts compared with static-policy facts (H1b). The subhypotheses correspond to the right and left portions of Figure 1, respectively.

#### The Mass Media

Numerous studies have shown that as political information becomes more available (e.g., in news stories and on television), levels of knowledge also increase. In one well-known study, Delli Carpini, Keeter, and Kennamer (1994) examine whether geographical proximity to the Virginia state capitol influences political knowledge. The assumption, borne out by media content analysis, is that the availability of information is greater the closer one lives to the statehouse. Consistent with that expectation, Delli Carpini, Keeter, and Kennamer (1994) find that people living close to the capitol are more knowledgeable about state politics than those living farther away. Others study media coverage patterns in the days or weeks prior to public opinion polls (e.g., Althaus 2003; Jerit, Barabas, and Bolsen 2006; Price and Czilli 1996). The central finding is that the level of political knowledge increases as information about particular topics becomes more plentiful. Media coverage is important because it influences the opportunity to become informed.

A distinctive feature of the existing literature is that scholars often rely on questions asking about events

occurring in the recent past. This choice makes sense from a research design perspective. If one wants to estimate the causal effect of the mass media on knowledge (Barabas and Jerit 2009), it is helpful to examine questions for which knowledge of the correct answer depends on exposure to information in the mass media rather than some other route (e.g., the education system). However, this research tells us little about the effect of the mass media on awareness of older, more established facts. If the causal mechanism has to do with the *opportunity* to acquire information, this effect should manifest most strongly on topics for which the mass media is the primary way of learning that information (e.g., late breaking events). Indeed, null results may be expected for questions falling into particular quadrants (comparatively "old" static facts).

We hypothesize that the effect of the mass media on knowledge varies along the temporal dimension of Figure 1. More specifically, we expect to observe a positive relationship between the amount of media coverage and surveillance facts, but little or no relationship between the level of media coverage and static facts (*Hypothesis 2*). The general form of this expectation is invariant to the topical dimension of Figure 1, so we offer two subhypotheses: the positive effect of the mass media on knowledge should be stronger for surveillance-general facts than for static-general facts (H2a) and the positive effect of the mass media on knowledge should be stronger for surveillance-policy facts than for static-policy facts (H2b).

# Gender

Another notable pattern in the study of political knowledge is the tendency for women to know less than men, or what scholars have labeled the "gender gap" in political knowledge (e.g., Dolan 2011; Dow 2009; Lizotte and Sidman 2009; Sanbonmatsu 2003; Stolle and Gidengil 2010; Verba, Burns, and Schlozman 1997). The size of gender gap varies, but differences in the level of knowledge between men and women are "consistent and relatively longstanding" (Dolan 2011, 97), leading Dow (2009, 117) to describe this pattern as "one of the most robust findings in the study of political behavior." Although there are many explanations for this phenomenon, a recurring argument has to do with the male-centered focus of most traditional knowledge questions (e.g., Dolan 2011; Stolle and Gidengil 2010). When questions focus on topics that are of direct relevance to women as a group-either because they ask about female politicians or policies that concern women - the gender gap disappears and sometimes even reverses, with women having higher levels of knowledge than do men.<sup>5</sup> Existing research points to motivation as the key mechanism: women have

<sup>&</sup>lt;sup>5</sup> The term "reversal" refers to instances in which differences in knowledge are eliminated (i.e., men and women have *similar* levels of knowledge) and when there is a gap in the opposite direction (i.e., women have *higher* levels of knowledge than men). We employ the term "reversal" in reference to either pattern, since both usages appear in the literature.

higher levels of knowledge on "gendered" (i.e., genderrelevant) questions as a result of the instrumental benefits of learning particular facts (Dolan 2011, 98).<sup>6</sup>

There is considerable support for the claim that female respondents are more attentive to topics having special relevance to women as a group—irrespective of whether those topics pertain to public policy (e.g., Hansen 1997; Stolle and Gidengil 2010) or female officeholders (e.g., Burns, Schlozman, and Verba 2001; Dolan 2011; Koch 1997). Both previous empirical work and the logic of the motivational argument suggest that the reversal of the gender gap should be a robust pattern because gendered questions canand do—occur in all the quadrants of Figure 1. Yet, this claim has not been tested empirically across the range of theoretically relevant knowledge questions. Accordingly, we hypothesize that the reversal of the gender gap in political knowledge will withstand differences in question type (*Hypothesis 3*). In other words, the knowledge gap between men and women will be smaller for gendered questions compared with nongen*dered* questions in each of the four cells of Figure 1.

### **DATA AND METHODS**

The objective of our analysis is to examine whether well-established findings in this literature are contingent upon question type using the temporal-topical framework as our guide. Testing our hypotheses requires measures of the four types of knowledge questions described above. Because no single data source contains everything we need, we created an original dataset, combining the responses of tens of thousands of individuals who answered knowledge questions across dozens of recent surveys. These surveys were augmented with media content data and other explanatory variables.

### The Dependent Variable: Knowledge

We identified knowledge questions by searching the archives of the Pew Research Center and the Roper Center for Public Opinion Research for surveys containing one or more knowledge items during the latter part of the first decade of the 2000s. The choice of the time period was a function of the media content

data we accessed (discussed below). In total, we found 31 publically available surveys administered between 2007 and 2010, containing 335 knowledge questions (see the Appendix for more details). This time domain covers Republican and Democratic presidencies as well as changes in partisan control of Congress.

The surveys asked about a variety of facts, some of which were current (e.g., the unemployment rate or the amount of the national debt). Others were dated (e.g., the name of the vice president in 2007, a fact established years before the survey, or the date Iraq became an independent nation). Still others asked about details of public policy, such as the following question on health care reform legislation, asked in April of 2010: "...to the best of your knowledge, would you say the law will or will not...prohibit insurance companies from setting lifetime limits on the total amount they will spend on a person's health care" (the correct answer to which was "yes"). There also were widely used (and recommended per Delli Carpini and Keeter [1993]) questions about people and players in American politics, such as the name of the Chief Justice of the Supreme Court or the Speaker of the House of Representatives. All the surveys were nationally representative telephone surveys of the U.S. administered by Princeton Survey Research Associates International, Opinion Research Corporation, or affiliates of each.<sup>8</sup>

# Independent Variables: Question- and Environmental-Level Indicators

Each knowledge question was coded for the two question-level characteristics appearing in Figure 1 (surveillance vs. static and policy-specific vs. general). For the temporal dimension, several operationalizations of recency were considered, but they all were based upon the notion of when the fact was established. For example, if a question asked about whether the Senate acted on legislation, we used the date of passage since that is when the fact became established. If a question asked who occupied a political office, we cited the date when the person formally took office. If the survey item was about the level of unemployment or the crime rate, we relied on the date of the last published government report on the subject. As one might imagine, scoring our sample of more than 300 survey questions produced a considerable range, from virtually the day before the survey to events that occurred hundreds of years ago (e.g., provisions established by the U.S. Constitution or the separation of the Sunni and Shia branches of Islam). The median event took place about six months prior to the survey, but a simple

<sup>&</sup>lt;sup>6</sup> The term "gendered" knowledge comes from Dolan (2011, 98). Examples from our data include an item asking how many women sit on the U.S. Supreme Court as well as a question about provisions of the Affordable Care Act prohibiting insurance companies from charging women higher premiums than men. Other explanations for the gender gap have received empirical support, such as personality differences that influence how men and women answer questions (e.g., Mondak and Anderson 2004; Lizotte and Sidman 2009), differential item functioning of knowledge questions across gender groupings (Pietryka and MacIntosh 2013), and the varying returns men and women reap from education (Dow 2009).

returns men and women reap from education (Dow 2009).

<sup>7</sup> One of the avenues by which this effect occurs is group membership. Dow (2009) reports that group membership increases political knowledge for women but not for men, noting that this finding is consistent with research showing that women belong to groups traditionally associated with so-called women's issues (e.g., Inglehart and Norris 2003).

<sup>&</sup>lt;sup>8</sup> Details regarding response rates and sampling procedures can be obtained from the survey codebooks available from the Roper Center for Public Opinion Research or Pew Research Center. These surveys include only verbal measures of knowledge, though some people may possess visual knowledge that helps them identify politicians (Prior 2014). A small number of the questions pertained to pop culture (e.g., identifying the most popular sport or naming the company run by Steve Jobs). These items (roughly 9% of all questions) were identified in the data with a dummy variable, though we obtain similar results if we exclude them altogether.

average or median split did not capture the essence of surveillance. Thus, surveillance facts were treated as those in which the correct answer was established 100 days prior to the survey; all other questions were coded as static. Approximately 43 percent of the questions were coded as surveillance facts; the remaining 57 percent were coded as static.<sup>9</sup>

With respect to the topical dimension, two experts judged whether the content of a question was policy-relevant. Positive (i.e., = 1) coding occurred for references to domestic policies, actions by Congress, or foreign policy topics. Questions having to do with the institutions of government or "people and players" were coded as 0. Of the questions analyzed here, 59 percent were coded as policy-specific (with the remainder coded as general). <sup>11</sup>

To make some of these coding decisions more concrete, we provide examples of each question type. Beginning with the surveillance-general category (the top-right part of Figure 1), the typical item asked about elected officials who had been in the news recently, such as the following question from a December 2008 survey: "To what cabinet position has Barack Obama recently nominated Hillary Clinton?" The answer (U.S. Secretary of State) was established days before the survey went into the field. Static-general facts (top-left part of Figure 1) include the now-familiar civics questions asking about features of the government (e.g., the filibuster) or foreign leaders (e.g., prime minister of Great Britain, president of Russia). 12

Moving onto the topical dimension, the following item (from a February 2007 survey) is an example of a surveillance-policy question: "As part of his new strategy in Iraq, does Bush plan to increase or decrease the number of U.S. military forces in Iraq, or doesn't he plan to change the number of troops there?" The correct answer ("increase") had been established one month earlier in a national address by the president. Finally, the following question from a July 2010 survey is representative of the static-policy facts we analyzed: "Do you happen to know if children born to illegal immigrants in the U.S. are automatically U.S. citizens, or are they NOT automatically U.S. citizens?" The answer ("yes, they are citizens") was established by the opening lines of 14th Amendment to the U.S. Constitution and has implications for a variety of policies (e.g., welfare, immigration).

We also created several question-level variables corresponding to the details of survey administration

<sup>9</sup> Our findings are robust when compared with alternative ways of operationalizing recent versus static facts.
<sup>10</sup> The reliability of this distinction was established by having a third

because previous work has documented the importance of survey protocol (e.g., Mondak 2001). The measures include a variable representing the number of answer choices for each question. Additionally, there were separate dummy indicators for open-ended items, questions with randomized response options, and questions whose preamble encouraged a "don't know" response (1 = open-ended/randomized answer choices/don't know encouraged; 0 = otherwise). Finally, to test our hypotheses regarding the gender gap, knowledge questions were categorized according to whether the topic was of special relevance to women (1 = gendered).

In order to examine the effect of the mass media on knowledge, we characterized the information environment for each of the topics in our dataset. With over 300 knowledge questions, this task was a challenge. In the past, scholars have examined a small number of national or regional outlets (e.g., Druckman 2005; Dunaway, Branton, and Abrajano 2010; Jerit, Barabas, and Bolsen 2006). Here we take advantage of a comprehensive media content analysis conducted by the Pew Charitable Trusts' Project for Media Excellence.

Beginning in 2007, the Pew Research Center launched its News Coverage Index (NCI) project. NCI data has been available 2007 and we include it through 2010 (due to the lag in survey and media availability). The NCI project samples segments from different news broadcasts and sectors, and codes stories for their subject matter, source, and date. Since 2007, the NCI has sampled more than 100 different news outlets. <sup>16</sup> The index provides a broad snapshot of which stories are being reported in the media at a given time and by whom. For our purposes, we are interested in the total number of stories pertaining to the people, events, and facts asked about in the knowledge questions we have selected to analyze.

The media coverage variable is the NCI count of stories concerning a given knowledge question extending six weeks back in time. Thus, for a question asking

<sup>&</sup>lt;sup>10</sup> The reliability of this distinction was established by having a third coder evaluate a random subset of the questions on the topical dimension (Krippendorff's alpha = .95).

<sup>&</sup>lt;sup>11</sup> A substantial number of questions fall into each of the four quadrants (*n* ranges from 30 to 113). Static knowledge questions were almost evenly distributed across the general and policy-specific categories (56% and 44%, respectively). There was, however, a tendency for surveillance items to be coded as policy-specific rather than as general (80% vs. 20%).

<sup>&</sup>lt;sup>12</sup> The identities of the prime minister of Great Britain and the president of Russia are facts that were established more than 100 days before the survey, making them both static facts.

<sup>&</sup>lt;sup>13</sup> We included don't know/refuse as a potential answer choice since the data were ultimately coded that way. The modal number of answer choices for closed-ended questions was four (31%) followed by three answers (30%) and five answers (24%).

<sup>&</sup>lt;sup>14</sup> An example of don't know encouragement occurred in a survey by the Pew Research Center for the People and Press in February of 2007. The question stem read, "Now I would like to ask you about some people who have been in the news recently. Not everyone will have heard of them. If you don't know who someone is, just tell me and I'll move on." Roughly a third of the questions encouraged don't know responses while the remainder did not.

<sup>&</sup>lt;sup>15</sup> Two coders (working separately) evaluated all the questions in the dataset. The gendered/nongendered distinction is reliable (Krippendorff's alpha = .93).

<sup>&</sup>lt;sup>16</sup> There are too many sources to list here (see <a href="http://www.journalism.org/">http://www.journalism.org/</a>). Briefly, they include an array of newspapers (NY Times, LA Times, USA Today, Wall Street Journal, Columbus Dispatch, Seattle Times, Tampa Tribune), network (ABC, NBC, and CBS), cable (e.g., CNN, Fox, MSNBC), online internet news sites (Yahoo News, MSNBC.com, CNN.com, NYTimes.com, Google News, AOL News, Google News, FoxNews.com, USAToday.com, HuffingtonPost.com, and Wall Street Journal Online), and radio sources (Limbaugh, Hannity, Savage, Schultz, Rhodes, Colmes, NPR). Stories are taken at intervals throughout the day/week. In 2010, the NCI database contained more than 50,000 stories.

which office Hillary Clinton holds in the beginning of June 2010, we counted NCI stories having to do with Hillary Clinton from roughly the middle of April until the field date of the survey. The six-week cutoff, though somewhat arbitrary, ensures that potential learning effects of current coverage are not misidentified due to less relevant levels of coverage in the past. Story counts for separate outlets were highly correlated, so an aggregated media measure representing the total number of stories across all sectors was used in the analysis. We also logged the media terms because some cases received extraordinarily high levels of news coverage. Despite the breadth of the sources in the NCI database, we sacrifice some of the precision that comes with the manual content analysis of a small number of sources. We believe the advantages of having a more comprehensive set of outlets outweighs the disadvantages of a coarser set of media data.<sup>17</sup>

#### Individual-Level Indicators

All of the surveys in this study included standard demographic variables. Education was put on a common scale ranging from 1 (8th grade completion or less) to 7 (postgraduate schooling). Income was scaled so that 1 = less than \$10,000 in household income, while 9 =income greater than \$150,000 per year. Age appeared in four categories, from 1 (age 18–29), 2 (age 30–49), 3 (50–64), and 4 (age 65 and older). Gender and race were coded as binary indicators  $(1 = \text{female or } 1 = \text{female$ black, 0 = otherwise). We also employed partisanship dummy indicators for Democrats (=1) or Republicans (=1), with any other designation (e.g., independents or nonidentifiers) in the baseline condition. Missing demographic responses (i.e., refusal or don't know responses) were recovered via multiple imputation and averaged to avoid the loss of cases due to listwise deletion (King et al. 2001).

# **EMPIRICAL RESULTS**

In this study, the unit of analysis is a person's response to a knowledge question. Several features of our data are important to highlight. First, some individuals appear in the data multiple times because they answer several questions in the same survey. To the extent that the same person answers different knowledge questions similarly, there is clustering at the individual level. Second, particular questions might be more or less difficult for the respondents in a survey, which results in clustering at the question level. Below we describe how we use random effects (i.e., a "hierarchical" or "multilevel" model) to account for this heterogeneity across individuals and questions, along with other details about our empirical approach.

The probability that individual *i* answers question *j* correctly is represented as function

of individual-level and question-level characteristics:

$$\begin{split} \Pr(y_{ij} = 1) &= \text{logit}^{-1}(\alpha_i + \eta_j^{cons} + \eta_j^{edu}Education_i \\ &+ \eta_j^{fem}Female_i + \beta_{inc}Income_i + \beta_{age}Age_i \\ &+ \beta_{black}Black_i + \beta_{dem}Democrat_i + \beta_{rep}Republican_i), \end{split}$$

where the  $\beta_j$ 's represent fixed effects,  $\alpha_i$  signifies an individual-level random intercept (which can be interpreted as the variation in individuals' political knowledge), and the  $\eta_j$ 's represent question-level random effects, which allow the intercept, the effect of education, and the effect of gender to vary across questions. We model the variation in the random effects as a function of dichotomous indicators corresponding to the horizontal and vertical dimensions of Figure 1 (Surveillance<sub>j</sub> and Policy Specific<sub>j</sub>, respectively) and other question-level variables described below.

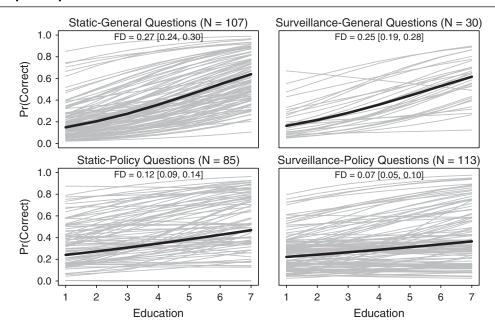
To test the claim that the effect of education will be greater for general rather than policy-specific knowledge questions, we model the mean  $\hat{\eta}_i^{edu}$  of the random coefficient for Education, as a function of  $Surveillance_i \times Policy Specific_i$  (including all constitutive terms). Similarly, to explore whether the effect of gender varies by question type, we model the mean  $\hat{\eta}_i^{fem}$  of the random coefficient for *Female*<sub>i</sub> as a function of the interaction  $Gendered_i \times Surveillance_i \times$ *Policy Specific*<sub>i</sub> (including all constitutive terms). Last, to test our hypothesis about the effect of the mass media, we model the mean of the question-level random intercept  $\hat{\eta}_i^{cons}$  as a function of the three-way interaction  $log(Media_i) \times Surveillance_i \times Policy Specific_i$ (including all constitutive terms), as well as a range of variables that influence the probability of answering a question correctly (e.g.,  $Open\ Ended_i$ ,  $Randomized_i$ , Answer Choices<sub>i</sub>, DK Protocol<sub>i</sub>).  $^{18}$ 

In the interpretation of coefficients, our primary quantity of interest is the first difference (FD), which represents how the probability of a correct answer changes as an explanatory variable moves from one substantively meaningful value to another (King, Tomz, and Wittenberg 2000). For example, as an "average" respondent moves from a high school degree to a college degree, we estimate that the probability of giving the correct answer to an "average" staticgeneral question increases by .27 (90% C.I. = .24 to .30). This quantity of interest is easy to interpret, but it can be difficult to compare effects across the quadrants of the temporal-topical space due to ceiling and floor

 $<sup>^{17}</sup>$  There is substantial variation in the amount of news coverage for the four types of facts.

<sup>&</sup>lt;sup>18</sup> To study how certain effects of interest vary across the temporal-topical quadrants, it was necessary to include several interaction terms in the model. As noted above, all constitutive terms are included. We rely on a graphical presentation of the results and show the table of coefficients in the Appendix because the interpretation of coefficients can be misleading in interactive models (e.g., Berry, DeMeritt, and Esarey 2010; Brambor, Clark, and Golder 2006). Unless otherwise noted, quantities of interest are calculated by setting continuous variables at their medians and dichotomous variables at their modes. For product terms, we multiplied the median or mode of the respective variables.

FIGURE 2. The Relationship between Education and Knowledge across the Four Quadrants of the Temporal-Topical Space



*Note*: The vertical axis represents knowledge and the horizontal axis represents education. The gray lines represent the estimated relationship between education and knowledge for individual questions. The black line represents the overall average relationship. The counterfactual used to compute the first-differences (FD) is a change from having a high-school degree (education category 3) to having a four-year college degree (education category 6). Ninety percent confidence intervals appear in brackets. The number of questions in a particular category is shown at the top of each graph.

effects.<sup>19</sup> We confirmed that our substantive conclusions hold when we examine odds ratios, which are constant across intercept shifts in logistic regression models (and thus account for ceiling and floor effects).

## The Effect of Education

According to Hypothesis 1, the effect of education will vary along the topical (or vertical) dimension. Thus, education will have a stronger positive relationship to general measures of political knowledge than to policy-specific knowledge. Below, we disaggregate the analyses and compare surveillance-general facts versus surveillance-policy facts (H1a) and static-general facts versus static-policy facts (H1b). Figure 2 shows the results. The gray lines represent individual questions and the thick black line denotes the average pattern across questions.

Beginning with the comparison between the two quadrants on the right, the effect of increasing one's level of education is larger for general facts rather than for policy facts. As an "average" respondent changes from having a high school diploma to a college degree, the probability of giving the correct answer to a surveillance-general knowledge question (top-right quadrant) increases from .28 to .53 for a first difference of .25 (C.I. = .19 to .28). The corresponding first difference for a surveillance-policy question (bottom-right quadrant) is .07 (C.I. = .05 to .10). The difference between these two first differences (i.e., .25 minus .07) is statistically significant (p = .00), as predicted by H1a.<sup>22</sup>

There also is support for H1b. The probability of giving the correct answer to a static-general knowledge question increases from .28 to .55 for a first difference of .27 (C.I. = .24 to .30). The corresponding first difference for a static-policy question is only .12 (C.I. = .09 to .14). In a comparison of these first differences, education has a significantly larger effect for static-general facts than it does for static-policy facts (consistent with H1b, p = .00). The contrast implied by H1b is particularly relevant because static-general and static-policy were the most commonly used questions in our survey of the

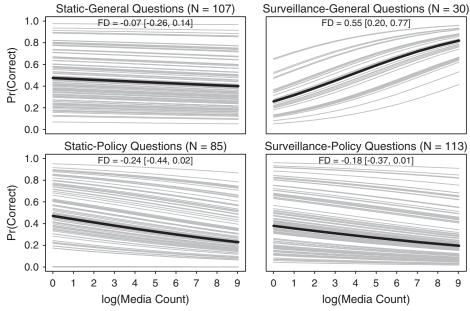
<sup>&</sup>lt;sup>19</sup> To illustrate, if obtaining a college degree increases the probability of giving the correct answer to a static-general question from .45 to .55 while it increases the probability of giving the correct answer to a static-policy question from .05 to .10, it is not obvious which effect is "bigger." According to the first difference, the first effect is larger, but in the case of the second effect, the chance of giving the correct answer doubles

<sup>&</sup>lt;sup>20</sup> "High" and "low" groups are represented by people who have a college degree and those who have a high school diploma, respectively. These are the modal categories in our data (25% and 28%, respectively).

<sup>&</sup>lt;sup>21</sup> We report 90% confidence intervals because we have directional hypotheses.

 $<sup>^{22}</sup>$  In the analyses we report in this section, p values were generated by simulating quantities of interest and then calculating the proportion of simulations that were inconsistent with our hypotheses. This proportion is reported as the p- value (King, Tomz, and Wittenberg 2000).

FIGURE 3. The Relationship between Media Coverage and Knowledge across the Four Quadrants of the Temporal-Topical Space



*Note*: The vertical axis represents knowledge and the horizontal axis represents media coverage. The gray lines represent the estimated relationship between media coverage and knowledge for individual questions. The black line represents the overall average relationship. The counterfactual used to compute the first-differences (FD) is a change from low media coverage ( $\log(\text{count of stories}+1) = 0$ ) to high media coverage ( $\log(\text{count of stories}+1) = 9$ ). Ninety percent confidence intervals appear in brackets. The number of questions in a particular category is shown at the top of each graph.

literature analyzing the predictors of political knowledge. Sometimes researchers used static-general and static-policy items together; in other instances, they used one type of question or the other. Figure 2 suggests that combining the questions would blunt the impact of education, while using one or the other would result in dramatically different conclusions, with effects ranging from substantial to modest.

To further illustrate the variable effect of education, consider the comparison between static-general facts and surveillance-policy facts in Figure 2. The first difference declines by more than a third across these two quadrants (FD of .27 vs. .07; p=.00). Even people who have the most years of formal education remain ignorant of certain policy facts, as shown in a predicted percent-correct that barely reaches the 30 percent mark in the lower right quadrant (also see Gilens 2001). Level of education is positively related to knowledge in all four quadrants, but there are statistically significant differences in the strength of that relationship, precisely in the manner we expect.  $^{23}$ 

# Learning from Media Coverage

The second hypothesis states that the positive relationship between news coverage and knowledge established by previous studies will be largely confined to surveillance facts. In other words, we expect to observe a positive relationship between the amount of media coverage and surveillance facts, but little or no relationship between level of media coverage and static facts. Once again, we disaggregate H2 into two subhypotheses, one concerning the comparison between surveillance-general facts and static-general facts (H2a), and another concerning the comparison between surveillance-policy and static-policy facts (H2b). We compare low media coverage (log(count of stories +1) = 0) to high media coverage (log(count of stories +1) = 9), which corresponds to the minimum and maximum in our data. The results are shown in Figure 3.

Beginning with surveillance-general facts (top right quadrant), as the typical respondent changes from an information environment with low to high media coverage, the probability of giving the correct answer to a surveillance-general knowledge question increases from .26 to .83 for a first difference of .55 (C.I. = .20 to .77). This represents a substantively large effect. In contrast, the corresponding first difference for static-general knowledge questions is -.07

<sup>&</sup>lt;sup>23</sup> Notably, there is no meaningful difference in the effect of education in the contrast between surveillance-general and static-general facts, or in the contrast between surveillance-policy and static-policy facts. Thus, we observe only negligible differences in the effects along the dimensions in which we expected little or no effects (Rainey 2014).

(C.I. = -.26 to .14). The positive effect of media coverage on knowledge (as represented by the FD) is greater for surveillance-general questions than for static-general questions (p = .00).

The bottom quadrants of Figure 3 relate to H2b, and here the evidence is less supportive. Contrary to our expectations, the effect of the mass media on surveillancepolicy facts is not significant (the first difference is -.18with a confidence interval that crosses zero). This result was unexpected, but it may be related to the difficulty of linking the media data with surveillance-policy questions, which often pertain to specific legislative provisions.<sup>24</sup> In the bottom left quadrant, the effect of the mass media on static-policy facts is insignificant, as expected (FD = -.24; C.I. = -.44 to .02). H3b predicts that the effect of the mass media will be larger for surveillance-policy facts than for static policy facts, but there is no significant difference in the first differences (p = .38). Notwithstanding this unexpected result, the patterns in Figure 3 illustrate the peril of disregarding differences across styles of political knowledge questions. Were one to do that in these data, there would have been an estimate of little to no effect for the mass media on political knowledge.

# The Gender Gap

Our third hypothesis pertains to the reversal of the gender gap on knowledge questions that have special relevance to women (what previous scholars refer to as "gendered" topics). We predict that this reversal will obtain across the temporal-topical space, with a smaller knowledge gap between men and women for gendered as opposed to nongendered items on all four types of questions.

We motivate our analysis in this section by establishing that the oft-noted difference in levels of knowledge between men and women appear in our data. This is not a foregone conclusion, given the relative lack of attention to differences in the types of knowledge questions. Consistent with previous research, however, men report significantly higher levels of knowledge than do women for the four types of knowledge questions. This gap ranges from 6 to 13 percentage points (all p=.00; shown in the left-most graphs of Figure 4). Across the four theoretically relevant types of knowledge items, these disparities shrink when the topic of the question is gender-relevant.

To facilitate the presentation of results, we show the results across four sets of panels. The first set of panels displays the probability of giving a correct answer to surveillance-general questions that are gendered and nongendered. Beginning with the nongendered questions (left), there is a substantial knowledge gap, with men doing "better" than women by about 11 percentage points (FD = .11; C.I. = .08 to .15). By contrast, there is a much smaller knowledge gap between the genders on gendered questions, about 1 percentage point (FD = .01; C.I. = -.02 to .05).<sup>25</sup> When we compare the first differences, the gap in knowledge between men and women is smaller for gendered questions than for nongendered questions, consistent with our expectations (p = .00). The second set of panels shows a similar comparison for static-general questions. On nongendered topics (left), men are more likely than women to give the correct answer by about 13 percentages points (FD = .13; C.I. = .11 to .15). The gap is smaller for gendered questions (7 percentage points), though the male-female difference remains statistically significant (FD = .07; C.I. = .03 to .12). As expected, however, the difference between these two first differences is statistically significant (p = .02). So far, the patterns are consistent with Hypothesis 3.

Moving onto the third set of panels in Figure 4, there is a modest gender gap among nongendered questions of about 8 percentage points (FD = .08; C.I. = .07 to .10), and a slightly smaller gender gap among gendered questions (FD = .05; C.I. = .01 to .11). We observe the expected pattern in which male-female differences in knowledge become smaller for gendered rather than nongendered questions, but the difference between the first differences is not statistically significant for surveillance-policy questions (p = .17). The fourth set of panels shows the analogous results for static-policy questions. On nongendered topics, men are more likely to give the correct answer by about 6 percentages points (FD = .06; C.I. = .04 to .08). On gendered items the gap reverses, with women more likely to give the correct answer by 7 percentage points (FD = -.07; C.I. = -.15 to .01). The difference between first differences in the fourth panel is statistically significant (p = .00).

## DISCUSSION

Taken together, our analyses demonstrate the utility of the temporal-topical framework. Oftentimes, findings related to the effect of particular independent variables are depicted as general patterns. Our analyses suggest otherwise. Education—widely considered one of the most important predictors of political knowledge does not confer the same benefits across different types of questions. Likewise, the salubrious effect of the mass media on knowledge seems largely confined to recent facts—and most reliably to recent general (i.e., people and player) facts. At the same time, the reversal of the gender gap is more robust than previously realized. Previous scholars have argued for the inclusion of gender relevant items in traditional knowledge batteries (e.g., Dolan 2011, 104). That work rests on a stronger empirical foundation because we have established that differences in knowledge between men and women

<sup>&</sup>lt;sup>24</sup> The unexpected effect might also reflect the unwillingness of respondents to absorb policy facts that contradict their partisan predispositions, irrespective of the amount of information in the mass media (e.g., Jerit and Barabas 2012).

<sup>25</sup> This reversal could be due to a ceiling effect, since both males and females were likely to get the gendered questions correct. However, the difference persists in the odds ratios, which account for ceiling and floor effects.

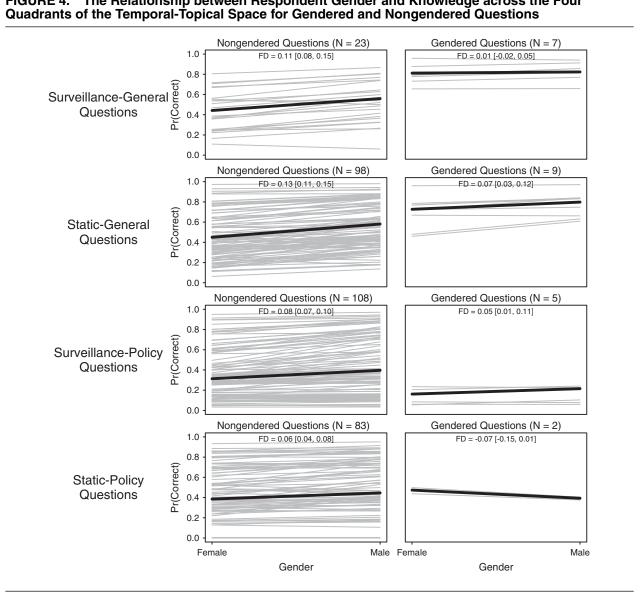


FIGURE 4. The Relationship between Respondent Gender and Knowledge across the Four

Note: The vertical axis represents knowledge and the horizontal axis represents respondent gender. The gray lines represent the estimated relationship between gender and knowledge for individual questions. The black line represents the overall average relationship. The counterfactual used to compute the first-differences (FD) is the change from a male to a female respondent. Ninety percent confidence intervals appear in brackets. The number of questions in a particular category is shown at the top of each graph.

become smaller when the topic is gender relevant irrespective of the variation across types of knowledge questions.

However, for many researchers political knowledge serves as an independent, rather than the dependent, variable. Here we briefly consider the implications of our findings for the literature on "information effects" (e.g., Althaus 2003) and the construction of knowledge scales (which are used as an indicator of political sophistication/awareness in scores of studies). The first body of work documents differences between the collective policy preferences of actual (i.e., surveyed) opinion and a hypothetical "fully informed" public, where the latter represent people with the highest scores on knowledge questions from the American National Election Studies (ANES). The knowledge measures consist of static-general questions (e.g., the constitutional powers of federal branches) and staticpolicy items (e.g., which party is more conservative).<sup>26</sup> Across dozens of policy questions, fully informed opinion looks different than surveyed opinion: It tends to

<sup>&</sup>lt;sup>26</sup> Althaus (2003) creates scales using 17 to 19 items (see pp. 313-14 for details). Others have studied information effects using interviewer ratings of respondents' level of information (Bartels 1996) or experimental methods (Gilens 2001).

be less approving of Congress and the President, more progressive on gay rights, and more interventionist in foreign affairs—just to cite a few examples (Althaus 2003, 129). The key question is whether these conclusions would change if a researcher had measures corresponding to the four theoretically relevant types of knowledge items.

Our inquiry is restricted to a small subset of our surveys that had measures of all four types of knowledge as well as opinion items. Notwithstanding the limited scope of the analyses, there is some evidence that the four styles of knowledge relate to policy preferences in different ways. For example, in a survey administered in February of 2007, we explored the relationship between political knowledge and presidential approval. The relationship between a 25-item political knowledge scale and presidential approval is not significant (coeff = -.03; s.e. = .05), in contrast to the pattern observed by Althaus (2003). However, when one examines subscales corresponding to each style of knowledge, the picture changes. Higher levels of static-general knowledge display the expected negative and significant relationship (coeff = -.67; s.e. = .24), while the scale for surveillance-general knowledge displays the opposite pattern (coeff = .63; s.e. = .23).<sup>27</sup> In this survey, the surveillance-general items tap respondents' knowledge of the 2006 midterm election in which the Democrats took control of the House and elected Nancy Pelosi as the first female Speaker of the House. Apparently, respondents were more approving of the president if they were aware of the sweeping victories recently enjoyed by the Democratic Party in Congress.

There were several other instances in which the coefficient on the overall scale was signed differently than the coefficient on the indicator for a particular style of knowledge, and this was most likely to happen for questions pertaining to surveillance facts. In particular, on questions having to do with the Iraq War and evaluations of the Supreme Court, knowledge of recent events relates to attitudes in a way different from that of knowledge of static facts.<sup>28</sup> Thus, the four styles of knowledge questions are not interchangeable. Althaus (2003, 286) encourages public opinion researchers to include knowledge questions along with the standard set of demographic items in all opinion surveys (so as to be able to identify information effects). We concur and note the importance of including a variety of questions, ideally from all four quadrants of Figure 1.

This recommendation relates to the practice of combining multiple knowledge questions into a scale (e.g., Zaller 1992).<sup>29</sup> The knowledge items most commonly used by scholars (e.g., those appearing on the ANES

or the Delli Carpini and Keeter "recommended five") are static-general, and to a lesser degree, static-policy questions. This pattern is important because the use of particular survey protocols—especially "don't know" encouragements and open-ended questions—is not uniformly distributed across the temporal-topical space. In our data, for example, roughly a third of the questions employ some form of don't know encouragement (see note 14). But this protocol is concentrated almost entirely among static questions. Nearly half (48) percent) of all don't know encouragements occur on static general questions, while a quarter (24 percent) appear on static policy questions. A similar pattern occurs for open-ended questions, with 75 percent occurring on static questions. There is growing evidence that open-ended questions and don't know encouragements weaken the validity of knowledge scales by increasing the likelihood of coding errors and introducing extraneous factors, such as the propensity to guess (e.g., De Bell 2013; Gibson and Caldiera 2009; Mondak 2001; Pietryka and McIntosh 2013). Thus, the most commonly used questions lend themselves to specific question-asking protocols that have been shown by other researchers to be problematic. Increasing the representation of surveillance questions in knowledge scales is a potential solution.<sup>30</sup>

# CONCLUSION

Political knowledge lies at the heart of research on public opinion and political behavior. And yet, for decades, scholars have operationalized this concept in different ways and with little attention to the variation in the types of knowledge questions. The present study provides a framework for theorizing about how question characteristics influence observed levels of knowledge. Our analyses reveal that several classic findings regarding the antecedents of knowledge are conditional upon the type of question being asked. In the case of education and media coverage, this conditionality occurs because the mechanisms for becoming informed (namely, ability and opportunity) operate differently across types of knowledge questions. In the case of gender, the influence of group-based motivation is more important than previously realized. In particular, the shrinking of the knowledge gap between men and women on gender-relevant topics is invariant to differences across questions. Thus, the impact of key predictors may be different from what we currently believe. Yet, the temporal-topical framework affirms rather than denies the importance of this concept by bringing into sharper focus the mechanisms underlying the acquisition of political knowledge.

Additionally, our typology may reshape scholarly thinking about the relevance of knowledge among

 $<sup>^{27}</sup>$  Neither type of policy-specific knowledge was significantly related to presidential approval (static-policy coeff = .03; s.e. = .15; surveillance-policy coeff = -.18; s.e. = .22). A full table of coefficients is provided in a Supplemental Appendix (available upon request).

<sup>&</sup>lt;sup>28</sup> More precisely, there are statistically significant effects in opposing directions.

<sup>&</sup>lt;sup>29</sup> In these instances, knowledge is assumed to be an unobserved variable that can be measured by summing an individual's correct responses to a battery of survey items (commonly referred to as

an "effects" model; see Pietryka and MacIntosh 2013 for a useful discussion of this topic).

<sup>&</sup>lt;sup>30</sup> Other procedural factors, such as the interviewer's gender, might influence observed levels of knowledge (e.g., Dow 2009, 120; cf. Zaller 1992, 338). However, our data do not include information about the gender of the interviewer, so we cannot investigate this issue.

some critics. For example, Lupia (2006, 219) observes that "Most political knowledge questions are not derived from a replicable or transparent logic about how their answers bear on a voter's ability to make decisions of a particular quality in the voting booth." Developing such a rationale may come more naturally when thinking about analytical types (e.g., surveillance-general facts) rather than the overarching concept (e.g., political knowledge). Above all, the temporal-topical framework provides a more differentiated conceptualization of political knowledge, which may create interesting possibilities for future research and, ideally, a better understanding of the causes and consequences of this important political resource.

### **APPENDIX**

Below we provide information about the survey field periods and report model estimates corresponding to the figures in the article. Additional information about the model and auxiliary analyses appear in a Supplemental Appendix available upon request.

# **Survey Field Dates and Survey Topics**

Table A-1 lists the field dates for the surveys used in our study and provides examples of illustrative question topics from those surveys. All surveys are publicly available from the Roper Center for Public Opinion Research or the Pew Research Center.

Dates of Survey	Number of Questions	Illustrative Question Topics
February 1–13, 2007	28	Identification of politicians and people, party majority, Iraq war
March 9-12, 2007	6	Identification of politicians and people, party majority
June 18–19, 2007	28	Identification of politicians and people, int'l affairs, economy, historical facts
June 22–25, 2007	7	Iraq war
August 16–19, 2007	12	Identification of politicians and people, party majority, economy, current events
Feb. 28-March 2, 2008	13	Identification of politicians and people, party majority, Iraq wai int'l affairs, economy
April 4–7, 2008	6	Identification of politicians and people, international affairs
March 19-22, 2008	1	Obama's religion
April 24–25, 2008	2	Obama's background
April 30-June 1, 2008	3	Identification of politicians and people, party majority
May 21–22, 2008	1	Obama's religion
June 18–19, 2008	27	Identification of politicians and people, foreign affairs, economy, historical facts
June 18–29, 2008	1	Obama's religion
July 9–10, 2008	4	Obama's background
September 9–14, 2008	1	Obama's religion
September 10–11, 2008	5	Sarah Palin policy positions
October 16–19, 2008	1	Obama's religion
December 4–7, 2008	10	Identification of politicians and people, party majority, Iraq war economy, int'l affairs
Jan. 26-March 8, 2009	12	HIV/AIDS, federal spending
March 26–29, 2009	12	Identification of politicians and people, party majority, bailout, economy, geography
June 18–21, 2009	14	Party majority, science facts
October 1–4, 2009	12	Party majority, international affairs, public policies, economy, federal spending
January 7–12, 2010	25	Provisions in healthcare legislation before Congress
January 14–17, 2010	12	Identification of politicians and people, international affairs, economy, historical facts
April 9–10, 2010	23	Healthcare legislation, Medicare
June 8–28, 2010	4	Identification of politicians and people, party majority, natural disaster
June 17–22, 2010	17	New healthcare reform law
July 1–5, 2010	11	Identification of politicians and people, foreign affairs, economy, immigration, oil spill, TARP
July 8–13, 2010	14	Healthcare reform. Medicare
November 11–14, 2010	13	Identification of politicians and people, party majority, 2010 election, economy
December 1-6, 2010	10	Provisions of new healthcare reform law

	Coefficient	(S.E.)
Surveillance Knowledge Item	17	(.20)
Policy-Specific Knowledge Item	<b>58</b>	(.23)
Education	.75	(.03)
Female	<b>36</b>	(.03)
Income	.29	(.01)
Age	.27	(.01)
Black	<b>20</b>	(.02)
Democrat	.19	(.02)
Republican	.03	(.02)
Media Coverage (Logged)	− . <b>14</b>	(.21)
Media Coverage Missing (Topic Not Coded in NCI)	.03	(.28)
Survey Protocol: Gendered Question	.32	(.38)
Survey Protocol: Open-Ended Question	− . <b>40</b>	(.34)
Survey Protocol: Randomized Answer Choices	.17	(.18)
Survey Protocol: Number of Answer Choices	− .24	(.15)
Survey Protocol: Don't Know Encouraged	− . <b>19</b>	(.16)
Survey Protocol: Apolitical Topic	.85	(.31)
Surveillance X Education	− . <b>14</b>	(.07)
Policy-Specific X Education	− . <b>70</b>	(.07)
Surveillance X Policy-Specific	− .35	(.41)
Female X Gendered Question	.30	(.09)
Policy-Specific X Female	.21	(.05)
Policy-Specific X Gendered Question	− <b>1.59</b>	(.69)
Surveillance X Female	<b>06</b>	(.05)
Surveillance X Gendered Question	− . <b>42</b>	(.72)
Policy-Specific X Media (Logged)	<b>– 1.05</b>	(.38)
Surveillance X Media (Logged)	.68	(.38)
Surveillance X Policy-Specific X Education	0 <del>6</del>	(.14)
Policy-Specific X Female X Gendered Question	.10	(.17)
Surveillance X Female X Gendered Question	24	(.18)
Surveillance X Policy-Specific X Female	23	(.11)
Surveillance X Policy-Specific X Gendered Question	- 1.34	(1.31
Surveillance X Policy-Specific X Media (Logged)	- 1.47	(.77)
Surveillance X Policy-Specific X Female X Gendered Question	83	(.33)
Intercept	<b>– .25</b>	(.10)
Individual-Level Variance Parameters		
Intercept	.97	
Question-Level Variance Parameters	4.40	
Intercept	1.46	
Education	.51	
Female	.36	
Variance Correlation Parameters		
Intercept, Education	.51	
Intercept, Female	64	
Education, Female	26	
Number of Observations / Individuals / Questions	422,140 / 45,929 / 335	

Note: Cell entries are coefficients and standard errors (S.E.) in parentheses. The dependent variable is coded 1 = correct response, 0 = otherwise. Interpretation of the coefficients is challenging because of the interactive specification (denoted with "X" between constitutive terms) and because the data have been transformed (by mean and variance) prior to estimation (Gelman 2008; Gelman and Hill 2007). The substantive effects are illustrated in F igures 2-4 as recommend for nonlinear interactive models (Berry, DeMeritt, and Esarey 2010).

#### **Model Estimates**

Table A-2 presents the coefficients and standard errors from the statistical model that was used to generate Figures 2-4. We estimated a hierarchical model using the "blme" package (and the bglmer function) in the R statistical software program.

### **REFERENCES**

Althaus, Scott L. 2003. Collective Preferences in Democratic Politics: Opinion Surveys and the Will of the People. Cambridge: Cambridge University Press.

Barabas, Jason. 2009. "Not the Next IRA: How Health Savings Accounts Shape Public Opinion." *Journal of Health Policy, Politics* and Law 34 (April): 181-217.

- Barabas, Jason, and Jennifer Jerit. 2009. "Estimating the Causal Effects of Media Coverage on Policy-Specific Knowledge." *American Journal of Political Science* 53 (January): 79–89.
- Bartels, Larry M. 1996. "Uninformed Votes: Information Effects in Presidential Elections." *American Journal of Political Science* 40 (February): 194–230.
- Bennett, Stephen Earl. 1989. "Trends in Americans' Political Information, 1967–1987." *American Politics Quarterly* 17 (4): 422–35.
- Bennett, Stephen Earl, and Linda L. M. Bennett 1993. "Out of Sight, Out of Mind: American's Knowledge of Party Control of the House of Representatives, 1960–1964." *Political Research Quarterly* 46 (1): 67–80.
- Bennett, Stephen Earl. 1988. "Know-Nothings' Revisited: The Meaning of Political Ignorance Today." *Social Science Quarterly* 69 (2): 476–90.
- Berry, William D., Jacqueline H. R. DeMeritt, and Justin Esarey. 2010. "Testing for Interaction in Binary Logit and Probit Models: Is a Product Term Essential?" *American Journal of Political Science* 54 (January): 248–66.
- Brambor, Thomas, William Roberts Clark, and Matt Golder. 2006. "Understanding Interaction Models: Improving Empirical Analyses." *Political Analysis* 14: 63–82.
- Boudreau, Cheryl, and Arthur Lupia. 2013. "Political Knowledge." In *Handbook of Experimental Political Science*, eds. James Druckman, Donald P. Green, James H. Kuklinski, and Arthur Lupia. New York: Cambridge University Press, 171–186.
- Burns, Nancy, Schlozman Kay, and Sidney Verba. 2001. *The Private Roots of Public Action*. Cambridge, MA: Harvard University Press.
- Campbell, Andrea. 2002. "Self-Interest, Social Security, and the Distinctive Participation Patterns of Senior Citizens." American Political Science Review 96 (Sept.): 565–74
- Curran, James, Shanto Iyengar, Anker Brink Lund, and Inka Salovaara-Moring. 2009. "Media Systems, Public Knowledge and Democracy: A Comparative Study." *European Journal of Communication* 24 (1): 5–26.
- Delli Carpini, Michael X., and Scott Keeter. 1996. What Americans Know about Politics and Why it Matters. New Haven, CT: Yale University Press.
- Delli Carpini, Michael X., and Scott Keeter. 1993. "Measuring Political Knowledge: Putting First Things First." American Journal of Political Science 37: 1179–206.
- DeBell, Matthew. 2013. "Harder Than It Looks: Coding Political Knowledge on the ANES." *Political Analysis* 21 (4): 393–406.
- Delli Carpini, Michael X., Scott Keeter, and J. David Kennamer. 1994. "Effects of the News Media Environment on Citizen Knowledge of State Politics and Government." *Journalism Quarterly* 71 (Summer): 443–56.
- Dolan, Kathleen. 2011. "Do Women and Men Know Different Things? Measuring Gender Differences in Political Knowledge." *Journal of Politics* 73 (1): 97–107.
- Dow, Jay. 2009. "Gender Differences in Political Knowledge: Distinguishing Characteristics- Based and Returns-Based Differences." Political Behavior 31 (1): 117–36.
- Druckman, James. 2005. "Media Matter: How Newspapers and Television News Cover Campaigns and Influence Voters." *Political Communication* 22 (Oct-Dec): 463–81.
- Dunaway, Johanna, Regina P. Branton, and Marisa Abrajano. 2010. "Agenda Setting, Public Opinion, and the Issue of Immigration Reform." *Social Science Quarterly* 91 (2): 359–78.
- Elo, Kimmo, and Lauri Rapeli. 2010. "Determinants of Political Knowledge: The Effects of the Media on Knowledge and Information." *Journal of Elections, Public Opinion, and Parties* 20 (1): 133–46.
- Gelman, Andrew. 2008. "Scaling Regression Inputs by Dividing by Two Standard Deviations." Statistics in Medicine. Statistics in Medicine 27: 2865–73.
- Gelman, Andrew, and Jennifer Hill. 2007. *Data Analysis Using Regression and Multilevel/Hierarchical Models*. New York: Cambridge University Press.
- Gibson, James J., and Gregory A. Caldiera. 2009. "Knowing the Supreme Court? A Reconsideration of Public Ignorance of the High Court." *Journal of Politics* 71: 429–21.
- Gilens, Martin. 2001. "Political Ignorance and Collective Policy Preferences." American Political Science Review 95 (June): 379–96.

- Graber, Doris. 2001. Processing Politics: Learning from Television in an Internet Age. Chicago: University of Chicago Press.
- Graber, Doris, and Gregory G. Holyk. 2012. "Civic Knowledge and Audiovisual Learning." In *The Sage Handbook of Political Communication*, eds. Holli A. Semetko and Margaret Scammell, 141–72
- Hansen, Susan. 1997. "Talking About Politics: Gender and Contextual Effects on Political Proselytizing." *Journal of Politics* 59 (1): 73–103.
- Hayes, Danny. 2008. "Does the Message Matter? Candidate-Media Agenda Convergence and Its Effect on Voter Issue Salience." *Political Research Quarterly* 61 (1): 134–46.
- Inglehart, Ronald, and Pippa Norris. 2003. Rising Tide: Gender Equality and Cultural Change Around the World. New York: Cambridge University Press.
- Iyengar, Shanto. 1990. "Shortcuts to Political Knowledge: The Role of Selective Attention and Accessibility." In *Information and Democratic Processes*, eds. John A. Ferejohn and James H. Kuklinski. Urbana: University of Illinois Press, 160–85.
- Iyengar, Shanto, Kyu S. Hahn, Heinz Bonfadelli, and Mirko Marr. 2009. "'Dark Areas of Ignorance' Reconsidered." Communication Research 36 (3): 341–58.
- Jerit, Jennifer, and Jason Barabas. 2012. "Partisan Perceptual Bias and the Information Environment." *Journal of Politics* 74 (July): 672–84.
- Jerit, Jennifer, Jason Barabas, and Toby Bolsen. 2006. "Citizens, Knowledge, and the Information Environment." *American Journal of Political Science* 50 (April): 266–82.
- Johnson, Paul. 2009. "What Knowledge is Of Most Worth?" In *The Political Psychology of Democratic Citizenship*, eds. Eugene Borgida, Christopher M. Federico, and John L. Sullivan. New York: Oxford University Press.
- King, Gary, James Honaker, Anne Joseph and Kenneth Scheve. 2001. "Analyzing Incomplete Political Science Data." *American Political Science Review* 95 (March): 49–69.
- King, Gary, Michael Tomz, and Jason Wittenberg. 2000. Making the Most of Statistical Analyses: Improving Interpretation and Presentation. American Journal of Political Science 44: 341–55.
- Koch, Jeffrey. 1997. "Candidate Gender and Women's Psychological Engagement in Politics." American Politics Quarterly 25 (1): 118– 33.
- Lambert, Ronald D., James E. Curtis, Barry J. Kay, and Steven D. Brown. 1988. "The Social Sources of Political Knowledge." Canadian Journal of Political Science 21 (2): 359–74.
- Lizotte, Mary-Kate, and Andrew Sidman. 2009. "Explaining the Gender Gap in Political Knowledge." *Politics & Gender* 5 (2): 127–52.
- Lupia, Arthur. 2006. "How Elitism Undermines the Study of Voter Competence." Critical Review 18 (1–3): 217–32.
- Luskin, Robert C. 1990. "Explaining Political Sophistication." Political Behavior 12 (December): 331–61.
- Luskin, Robert C. 1987. "Measuring Political Sophistication." American Journal of Political Science 31 (4): 856–99.
- Luskin, Robert C., and John G. Bullock. 2011. "'Don't Know' Means 'Don't Know': DK Responses and the Public's Level of Political Knowledge." *Journal of Politics* 73 (April): 547–57
- Miller, Melissa K., and Shannon K. Orr. 2008. "Experimenting with a 'Third Way' in Political Knowledge Estimation." *Public Opinion Quarterly* 72 (4): 768–80.
- Mondak, Jeffery J. 2001. "Developing Valid Knowledge Scales." American Journal of Political Science 45 (1): 224–38.
- Mondak, Jeffery J. 2000. "Reconsidering the Measurement of Political Knowledge." *Political Analysis* 8 (1): 57–82.
- Mondak, Jeffery, and Mary Anderson. 2004. "The Knowledge Gap: A Reexamination of Gender-Based Differences in Political Knowledge." *Journal of Politics* 66 (2): 492–512.
- Mondak, Jeffery J., and Belinda Creel Davis. 2001. "Asked and Answered: Knowledge Levels When We Will Not Take 'Don't Know' for an Answer." *Political Behavior* 23 (3): 199–222.
- Mutz, Diana C. 2002. "Cross-cutting Social Networks: Testing Democratic Theory in Practice." *American Political Science Review* 96 (1): 111–26.
- Nicholson, Stephen P. 2003. "The Political Environment and Ballot Proposition Awareness." *American Journal of Political Science* 41 (July): 403–10.

- Nyhan, Brendan, and Jason Reifler. 2010. "When Corrections Fail: The Persistence of Political Misperceptions." *Political Behavior* 32 (3): 3030–330.
- Parker-Stephen, Evan. 2013. "Tides of Disagreement: How Reality Facilitates (and Inhibits) Partisan Public Opinion." *Journal of Politics* 75 (4): 1077–88.
- Pietryka, Matthew T., and Randall C. MacIntosh. 2013. "An Analysis of ANES Items and Their Use in the Construction of Political Knowledge Scales." *Political Analysis* 21 (4): 407–29.
- Price, Vincent, and Edward J. Czilli. 1996. "Modeling Patterns of News Recognition and Recall." *Journal of Communication* 46 (Spring): 55–78.
- Prior, Markus. 2014. "Visual Political Knowledge: A Different Road to Competence?" *Journal of Politics* 76 (1): 41–57.
- Prior, Markus. 2007. Post-Broadcast Democracy: How Media Choice Increases Inequality in Political Involvement and Polarizes Elections. New York: Cambridge University Press.
- Prior, Marcus, and Arthur Lupia. 2008. "Money, Time, and Political Knowledge: Distinguishing Quick Recall and Political Learning Skills." *American Journal of Political Science* 52 (1): 169–83.

- Rainey, Carlisle. 2014. "Arguing for a Negligible Effect." Forthcoming, *American Journal of Political Science*.
- Sanbonmatsu, Kira. 2003. "Gender-Related Political Knowledge and the Descriptive Representation of Women." *Political Behavior* 25 (4): 367–88.
- Schudson, Michael. 1998. *The Good Citizen: A History of American Civic Life*. New York: Free Press.
- Shaker, Lee. 2012. "Local Political Knowledge and Assessments of Citizen Competence." *Public Opinion Quarterly* 76 (3): 525–37.
- Stolle, Dietlind, and Elisabeth Gidengil. 2010. "What Do Women Really Know? A Gendered Analysis of Varieties of Political Knowledge." *Perspectives on Politics* 8 (1): 93–109.
- Verba, Sidney, Nancy Burns, and Kay Lehman Schlozman. 1997. "Knowing and Caring about Politics: Gender and Political Engagement." *The Journal of Politics* 59 (4): 1051–72.
- Zaller, John R. 2003. "A New Standard of News Quality: Burglar Alarms for the Monitorial Citizen." *Political Communication* 20 (June): 109–30.
- Zaller, John. 1992. *The Nature and Origins of Mass Opinion*. New York: Cambridge University Press.